Written by Citizen Action of Wisconsin Press Friday, 24 July 2020 14:17 - Last Updated Saturday, 25 July 2020 13:02

http://newiprogressive.com/images/stories/S5/unemployment-virus-outbreak-dp-s5.jpg



New Report shows loss of \$600-per-week benefit will lead to over 65,000 additional jobs lost. Every metropolitan area to see substantial job loss as families lose funds.

STATEWIDE: On a media webinar today Citizen Action of Wisconsin was joined by State Senator La Tonya Johnson to release a new report showing the economic consequences of a failure of Congress to extend the \$600-per-week benefit for out-of-work and partially working Wisconsinites.

Without a renewal by Congress and the President, the benefits will expire on Saturday in Wisconsin. Republicans in Washington remain gridlocked, and will not make a counter proposal to House Democrats (who passed an unemployment extension in May) until next week at the earliest.

A video recording of the news conference is available here.

The report breaks down the economic impact of cutting the \$600-per-week federal funding stimulus for major Wisconsin metropolitan areas. Over 200,000 Wisconsin unemployed workers and underemployed workers participating in Work-Share programs will lose more than half of their family incomes. Taking this money out of the pockets of working families across Wisconsin will have a cascading impact on local economies, cutting demand for groceries, auto

Written by Citizen Action of Wisconsin Press Friday, 24 July 2020 14:17 - Last Updated Saturday, 25 July 2020 13:02

repairs, and other basic services, damaging already struggling businesses and forcing additional layoffs. It will also force many to go without enough food and other basics, and spark an unprecedented wave of evictions and foreclosures.

Key Findings

_

For workers, the drop in the \$600 enhanced UI stimulus weekly will result in an over 60% drop in weekly earnings for those out-of-work. (Figure 1)

-

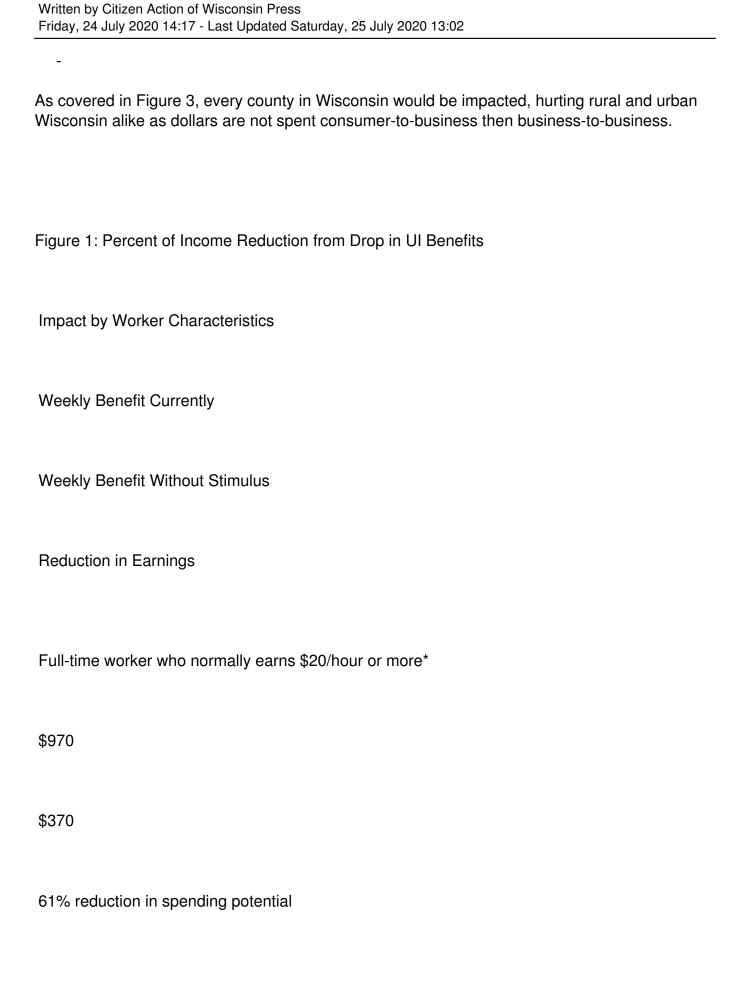
Statewide, Wisconsin could expect to see a loss of 65,635 jobs over the rest of the year by a drop in consumer demand from the ending of the \$600-per-week federal support to out-of-work Wisconsinites. (Figure 2)

-

At current levels of unemployment, \$3.1 billion in federal funds will be taken out of the pockets of working people and local Wisconsin economies from August through December. An extension through the end of the year is included in the HEROES Act passed by the House of Representatives in May but stalled by the U.S, Senate and the President. (Figure 2)

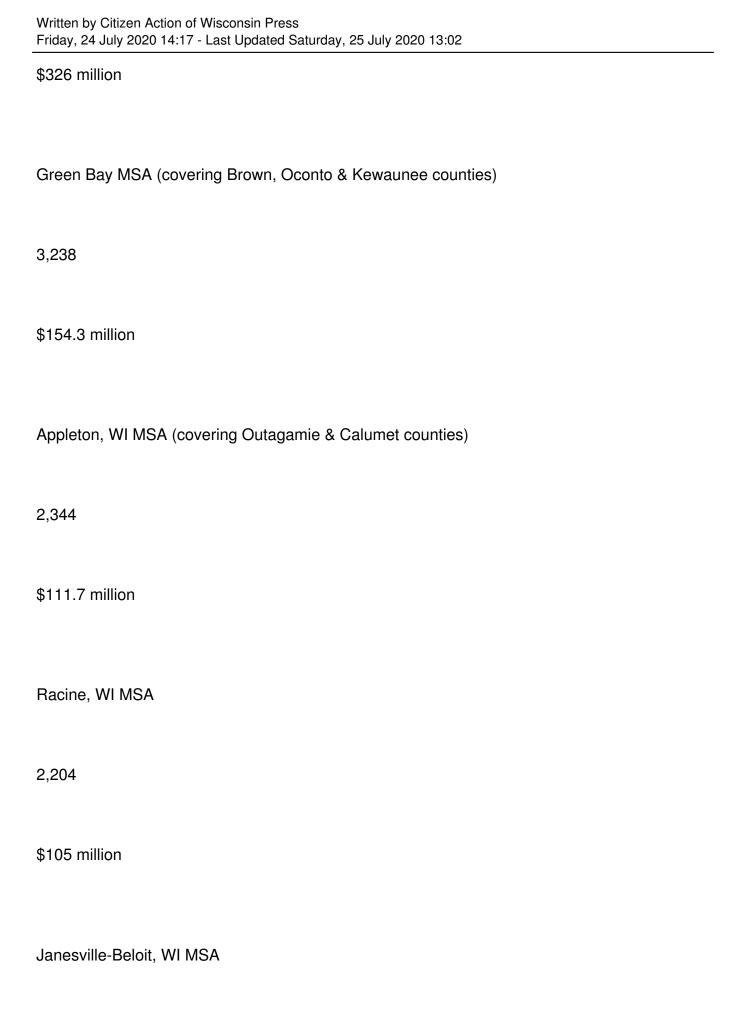
_

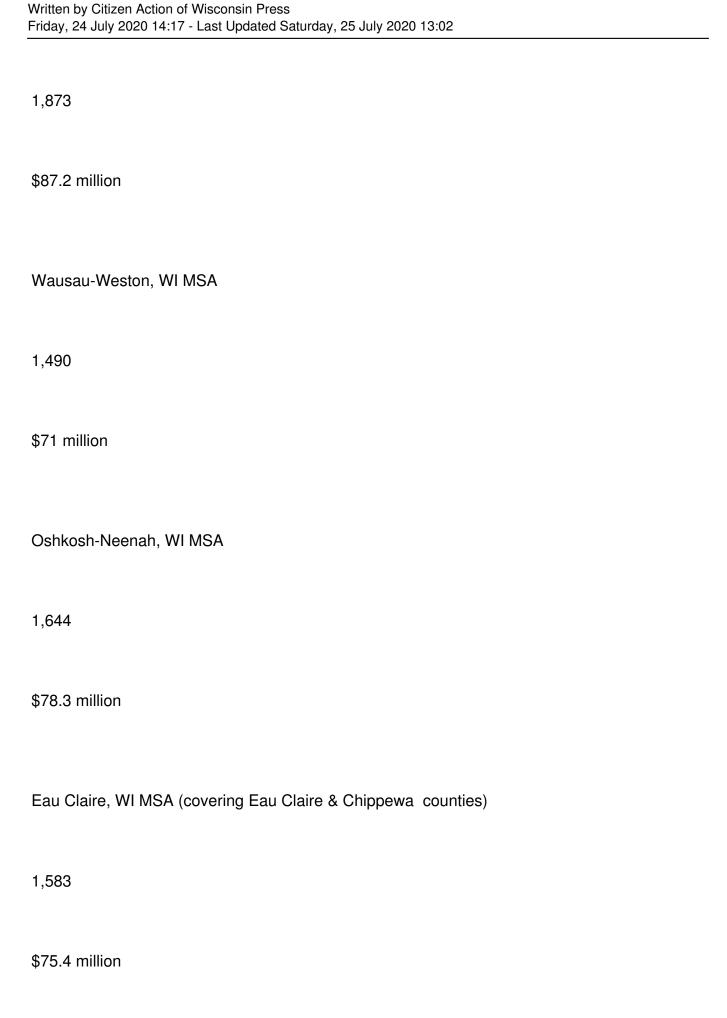
Because metropolitan areas often cover large regions, county level unemployment figures alone do not fully capture the impact. The 3 metropolitan areas most impacted are Greater Milwaukee (20,458 jobs at risk), Greater Madison (6,842 jobs at risk) and Greater Green Bay (3,238 jobs at risk).



Friday, 24 July 2020 14:17 - Last Updated Saturday, 25 July 2020 13:02
Worker who normally earns \$10/hour, 30 hours a week
\$756
\$156
79% reduction in spending potential
Worker on a "Work-Share" plan, hours reduced 50% to 20 per week, \$20/hour
\$1,185
\$585
50% reduction in spending potential
* - Unemployment insurance amount is based on the quarterly earnings, a combination of hours and hourly wage. Data gathered from Department of Workforce Development's Weekly Benefit Rate Calculator . UI weekly benefits are capped in Wisconsin at \$370 per week at most.
Figure 2: Statewide and Metropolitan Economic Impact of Not Extending the \$600/Week Unemployment Stimulus Until the End of 2020

Friday, 24 July 2020 14:17 - Last Updated Saturday, 25 July 2020 13:02
Metropolitan Statistical Area (MSA)
Jobs at Risk
Federal \$ Taken from Wisconsin Working Families
STATEWIDE
65,635 jobs
\$3.1 billion not coming to families
Milwaukee-Waukesha, WI MSA (covering Milwaukee, Waukesha, Washington & Ozaukee counties)
20,458
\$975.1 million
Madison, WI MSA (covering Dane, Iowa, Columbia & Green counties)
6,842







Written by Citizen Action of Wisconsin Press Friday, 24 July 2020 14:17 - Last Updated Saturday, 25 July 2020 13:02

** - Methodology: Using the state-level calculation of job loss from the Economic Policy Institute , we estimate the local impact through adjusting for the proportion of unemployed Wisconsin workers eligible for the \$600-per-week benefit by multi-county Metropolitan Statistical Area (MSA). MSA's are preferred as they better capture the flow of money between adjacent communities and local economies. *** - Based on DWD UI Week 26 estimate of weekly claim recipients by county, grouped by MSA, multiplied the number of weeks remaining in 2020 and by \$600 per week. Figures may be low, as they do not count residents waiting for unemployment determinations and UI funds. Figure 3:Number of Residents Unemployed by County, as of DWD Week 26, and Estimate of Jobs at Risk Per County from End of \$600 Unemployment Stimulus. County Estimated Job Loss from Conclusion of \$600/week* Weekly unemployment claims as of DWD UI Week 26** Adams 109 jobs at risk 375 people unemployed

Written by Citizen Action of Wisconsin Press

Friday, 24 July 2020 14:17 - Last Updated Saturday, 25 July 2020 13:02 Ashland 197 681 Barron 337 1,164 Bayfield 121 419 Brown 2,821

Written by Citizen Action of Wisconsin Press Friday, 24 July 2020 14:17 - Last Updated Saturday, 25 July 2020 13:02
9,744
Buffalo
75
260
Burnett
99
341
Calumet
558
1,929
Chippewa

Friday, 24 July 2020 14:17 - Last Updated Saturday, 25 July 2020 13:02

550		
1,901		
Clark		
221		
762		
Columbia		
711		
2,456		
Crawford		
131		
453		

Friday, 24 July 2020 14:17 - Last Updated Saturday, 25 July 2020 13:02

Dane		
5,604		
19,354		
Dodge		
778		
2,687		
Door		
259		
894		
Douglas		

Written by Citizen Action of Wisconsin Press Friday, 24 July 2020 14:17 - Last Updated Saturday, 25 July 2020 13:02
276
954
Dunn
345
1,190
Eau Claire
1,033
3,567
Florence
12
43

Friday, 24 July 2020 14:17 - Last Updated Saturday, 25 July 2020 13:02

Written by Citizen Action of Wisconsin Press

Fond du Lac 874 3,020 Forest 140 485 Grant 359 1,240 Green 257

Friday, 24 July 2020 14:17 - Last Updated Saturday, 25 July 2020 13:02

889		
Green Lake		
152		
524		
lowa		
270		
931		
Iron		
53		
184		

Written by Citizen Action of Wisconsin Press Friday, 24 July 2020 14:17 - Last Updated Saturday, 25 July 2020 13:02
Jackson
285
984
Jefferson
710
2,453
Juneau
301
1,039
Kenosha
1,498

Friday, 24 July 2020 14:17 - Last Updated Saturday, 25 July 2020 13:02
5,174
Kewaunee
134
462
La Crosse
1,160
4,007
Lafayette
107
368
Langlade

Written by Citizen Action of Wisconsin Press Friday, 24 July 2020 14:17 - Last Updated Saturday, 25 July 2020 13:02
161
557
Lincoln
269
930
Manitowoc
899
3,106
Marathon
1,490
5.146
5,146

Friday, 24 July 2020 14:17 - Last Updated Saturday, 25 July 2020 13:02

Marinette		
362		
1,250		
Marquette		
141		
488		
Menominee		
87		
301		
Milwaukee		

Written by Citizen Action of Wisconsin Press Friday, 24 July 2020 14:17 - Last Updated Saturday, 25 July 2020 13:02
14,475
49,994
Monroe
336
1,161
Oconto
283
979
Oneida
309
1,066

Friday, 24 July 2020 14:17 - Last Updated Saturday, 25 July 2020 13:02

Written by Citizen Action of Wisconsin Press

Outagamie 1,786 6,167 Ozaukee 829 2,862 Pepin 40 137 Pierce 236

Friday, 24 July 2020 14:17 - Last Updated Saturday, 25 July 2020 13:02

816		
Polk		
305		
1,055		
Portage		
708		
2,445		
Price		
109		
377		

Written by Citizen Action of Wisconsin Press

Friday, 24 July 2020 14:17 - Last Updated Saturday, 25 July 2020 13:02 Racine 2,204 7,613 Richland 126 435 Rock 1,873 6,468 Rusk 95

Friday, 24 July 2020 14:17 - Last Updated Saturday, 25 July 2020 13:02
328
Sauk
890
3,075
Sawyer
150
519
Shawano
362
1,250
Sheboygan

Written by Citizen Action of Wisconsin Press Friday, 24 July 2020 14:17 - Last Updated Saturday, 25 July 2020 13:02

1,030		
3,556		
St. Croix		
576		
1,989		
Taylor		
113		
391		
Trempealeau		
272		
940		

Friday, 24 July 2020 14:17 - Last Updated Saturday, 25 July 2020 13:02

Not allocated to a specific county***	
5,419	
18,718	
Vernon	
197	
681	
Vilas	
133	
458	
Walworth	

Written by Citizen Action of Wisconsin Press Friday, 24 July 2020 14:17 - Last Updated Saturday, 25 July 2020 13:02
774
2,675
Washburn
147
506
Washington
1,296
4,477
Waukesha
3,859
13,328

Friday, 24 July 2020 14:17 - Last Updated Saturday, 25 July 2020 13:02

Written by Citizen Action of Wisconsin Press

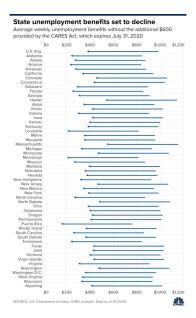
Waupaca 392 1,355 Waushara 194 670 Winnebago 1,644 5,677 Wood 526

Written by Citizen Action of Wisconsin Press Friday, 24 July 2020 14:17 - Last Updated Saturday, 25 July 2020 13:02

1,817

- * Methodology: Using the state-level calculation of job loss from the <u>Economic Policy Institute</u>, we estimate the local impact through adjusting for the proportion of unemployed Wisconsin workers eligible for the \$600-per-week benefit by county. While county level spill-overs no doubt occur (money is not only spent in the county one lives in) we assume spillovers occur in both directions between counties.
- ** Source: Wisconsin Department of Workforce Development (DWD) Wisconsin Unemployment Insurance Initial and Weekly Claims Filed, UI Week 26
- *** DWD statistics do not account for the county of origin for all UI recipients.

Figure 4: Wisconsin UI Weekly Benefit Rate Compared to Other States, National Average



Written by Citizen Action of Wisconsin Press Friday, 24 July 2020 14:17 - Last Updated Saturday, 25 July 2020 13:02

